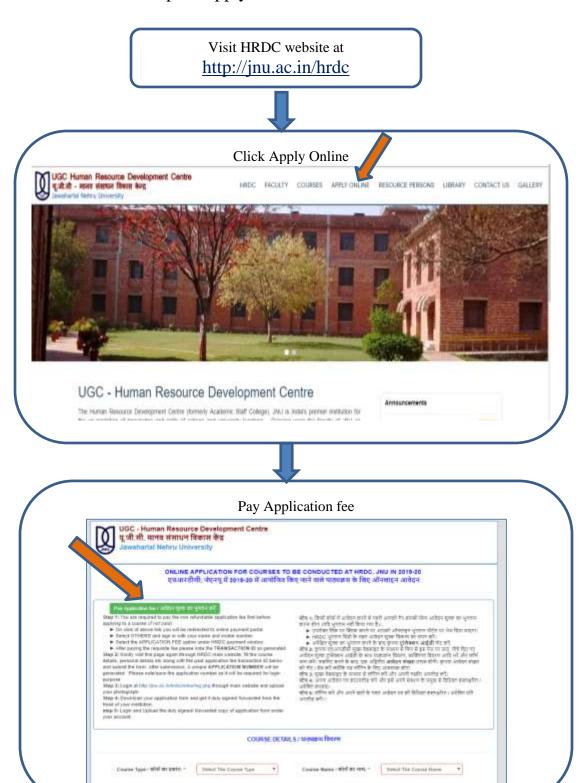


UGC-Human Resource Development Centre Jawaharlal Nehru University New Delhi 110067

Please follow below steps to apply online for various courses at HRDC, JNU





On Click of "Pay application fee" you will be redirected to online payment portal

Select "Others"

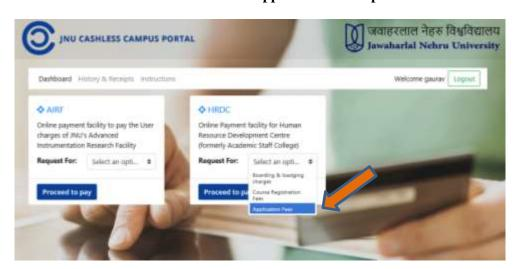


Sign In with your name and mobile number"





Under HRDC select "Application fees" option







Enter your Name Fill the details and proceed for payment HRDC - APPLICATION FEES Enter Mobile Number Name of the Depositor/ Firm: * **Enter Email** Mobile Number: * Fmail: * Reference/ Bill No: * Write your applied Rs. 500 Amount: * course name here Remarks/ Purpose: Upload Bill Copy/ Approval mail copy/ Reference Browse... documents (PDF,JPG,PNG): PROCEED WITH PAYMENT Write your applied course name here

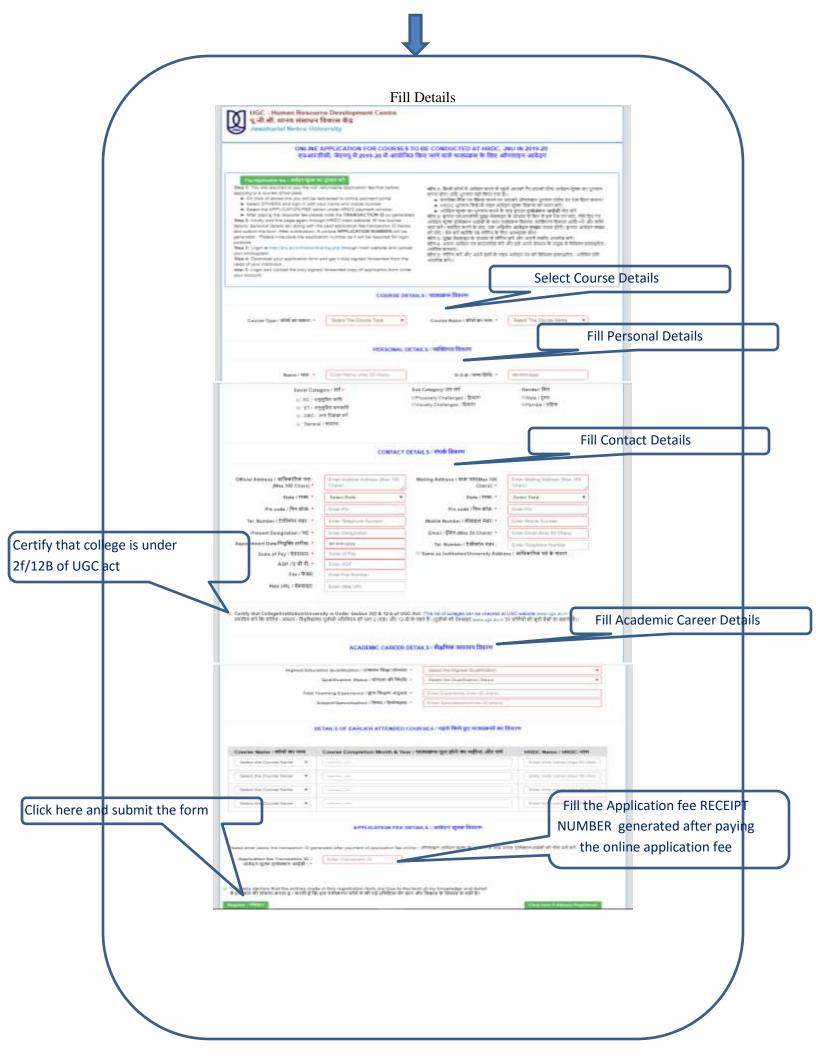
After payment a unique RECEIPT NUMBER/ TRANSACTION ID will be generated with receipt. Please note the RECEIPT NUMBER / TRANSACTION ID and save the receipt for future reference.

You can check the history of your payments by login in at https://fdstech.solutions/jnucashless/ with same name and mobile number.



Visit HRDC JNU website again and click apply online







On submission of application form a unique application number will be generated. Kindly note/ save the application number as it will be required for login purpose.



Upload your photo graph and download the application form.

The duly signed / forwarded copy of application form is to be uploaded on the portal by login in with application number and date of birth.